



Power and performance from season to season.

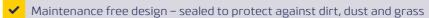
Century EverRide Lawn & Garden batteries are the perfect partner for your ride-on mower! The EverRide range represents the latest in small engine starting technology for ride-on mowers, personal watercraft and generators. Available in both maintainable and maintenance free options, they're built tough to handle Australia's extreme climate and harsh operating conditions.

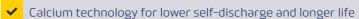


Lawn & Garden

EverRide Maintenance Free Series

Century EverRide MF batteries are developed from some of the most advanced technical resources, and built tough to deliver superior starting power and performance in constant stop start applications.





Platelock™ technology to combat vibration damage



DEPENDABLE STARTING



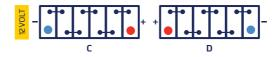
LOW SELF DISCHARGE







ITEM ID	BATTERY TYPE	WARRANTY	VOLTS	CCA -18°C	RC @ 25°C	AH @ 20HR		I L L EASURE	TH L w	<u> </u>	00	KG	TERM.	HOLD	
		>		Ŭ	-	٩	L	W	Н	TH	POLARITY	WEIGHT	TYPE	DOWN	SPECIAL FEATURES
EVERRIDE															
160100	12N24-3	12	12	240	35	24	185	125	160	180	С	7.40	LUG	-	LM, VR
160101	12N24-4	12	12	240	35	24	185	125	160	180	D	7.40	LUG	-	LM, VR
160102	U1 MF	12	12	300	45	28	195	125	155	182	D	7.80	LUG	-	CH, CV, FA, MF, MR, PL, VR
160103	U1R MF	12	12	300	45	28	195	125	155	182	С	7.80	LUG	-	CH, CV, FA, MF, MR, PL, VR



† Conditions apply. Refer to individual warranty statements attached to each battery.